ST. JOSEPH'S SCHOOL, SHAKTINAGAR

SUMMER HOLIDAY HOMEWORK

FOR CLASS LKG

HAPPY HOLIDAYS & HAPPY LEARNING

DEAR PARENTS,

Summer vacation homework must be considered as an opportunity to learn and develop skills. As goes the old saying "practise makes a man perfect". Regular practise and completion of tasks keep a student always prepared for all the uncertainties that he or she might face during the academic curriculum. Holiday homework keeps a child engaged and also makes parents aware of whatever the child is learning this helps to build a positive and healthy parent child relationship.

Cognitive/ Fine Motor Development

- Paste any five big and small size pictures available around the house.
- Help your child to plant a seed, you can take an old glass jam bottle or cut an old plastic bottle also sow any sapling of a plant, example flower, Tulsi or Aloe Vera. Tell the importance of plant and how they help to keep the environment clean., ask your child to look after it by giving water to the plant every day. Do tell the importance of air, water, sunlight and soil. Bring the plant to the school on the reopening day, these plants will be shifted to the school garden.
- Paste 5 leaves from different trees or plants.
- Let do some charitable work to protect the birds from summer, help your ward to keep a bowl of water in your garden, balcony, terrace and common open areas. It is the best way to help the birds keep cool.
- Cut and paste the capital letters from A to Z.
- Make CD- FACE which is given in "creative art & craft" book (page no.- 25).

Language Development

English language plays and essential role in our lives as it helps in communication. English is an important language for students as it broadens their mind and develops emotional skills. Follow the following points.

- Learn your introduction:
 - (i) My name is
 - (ii) I study in class LKG......
 - (iii) I am..... years old.

You can add more lines to the introduction of yourself.

- Day to Day Conversation's:
 - 1. Excuse me Ma'am
 - 2. May I go to toilet?
 - 3. May I wash my hands?
 - 4. May I drink water?
 - 5. Please open my Tiffin.
 - 6. Please close my Tiffin.
 - 7. May I fill my water bottle?

- 8. May I go to play.
- 9. Please give me pencil/ book etc.
- 10. Please take my pencil / book etc.
- 11. Please help me.
- 12. Please put my shirt in/ Please tuck my shirt in.
- 13. I am thirsty, please give me water.
- 14. I have finished my work / food etc.

Written and Oral Work

ENGLISH-

- Fill **'English Activity book Level I'** from page no.- 11 to 20.
- Learn rhymes from page no.- 3 to 4 from book 'Learning buds 4 in 1'
- Do the revision of Phonic Sounds of alphabets A to Z.

HINDI-

- Fill **'Hindi Activity book Level I'** from page no.- 19 to 29.
- Learn rhymes from page no.- 42 to 44 from book 'Learning buds 4 in 1'.
- Do the revision of varnmala 3 to 31:

<u>MATHS-</u>

- Fill **'Chasing number (1 100)'** book from page no. 10 to 26.
- Learn counting from 1 to 25.

DRAWING-

• Colour 'Creative art & craft' book from page number – 3 to 6.

Conversation-

• Learn conversation from page no.- 19 & 20 from book 'Learning buds 4 in 1'.

Instructions


- Complete all the pasting work and craft work in scrapbook.
- Everything should be done by the child itself.
- Encourage, guide and help your child through these activities. Please do not do them yourself.
- We expect holiday homework to be completed.

SUBJECTS ACTIVITIES

NOTE- ALL THE SUBJECT ACTIVTIES SHOULD BE DONE IN THEIR RESPECTIVE SUBJECTS COPIES.

ENGLISH ACTIVITY


Before doing English activity go through the following YouTube link - https://youtu.be/gbbbi96wJAg




MATHS ACTIVITY

Before doing Maths activity go through the following youtube link- <u>https://youtu.be/APLTM73YgHM</u>

I. Count and circle the correct number



II. Fill the missing number. https://youtu.be/QcSqhM2sX9s



HINDI ACTIVITY

Before doing Hindi activity go through the following YouTube link - <u>https://youtu.be/4XL31Vdj4z8</u>

https://youtu.be/qUU1TqliAv0

।. चित्र के अनुसार सही अक्षर पर गोला बनाए



III. रिक्त स्थान भरें।

Before doing Hindi activity, go through the following YouTube link- <u>https://youtu.be/qUU1TqliAv0</u>

